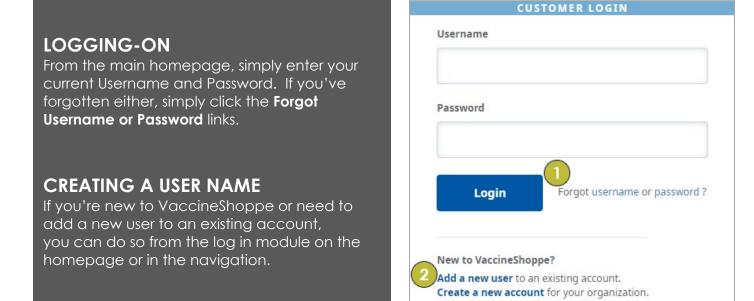


CCINESHOPPE QUICK GUIDE

Logging-on & Creating a New Username

Note: For improved security, the new website requires that each email only be associated with a single username and account. If your email was associated with multiple emails or accounts, you will need to sign up with a single username for a single account.



ONCE LOGGED IN – ACCOUNT OVERVIEW

You will land on the Account Overview page. This page represents a snapshot of your account in a single space. This page will contain information about your most recent Order History, Invoices, Payments, Credits & Statements. Additionally, you will find links to expanded historical views of all of those, as well as links to Reports, your Influenza Orders, and more.

You can also click the "My Account" link in the upper right corner to navigate to specific sections to manage your business:



- Account Overview: This is the main landing page when you login.
- Order History: View your Order History and order shipment statuses
- Make a Payment: Pay invoices, or simply view your Credits, Invoices and Scheduled Payments.
- Statements: View your historical Statements
- **Payment History:** Review payment history



CCINESHOPPE QUICK GUIDE

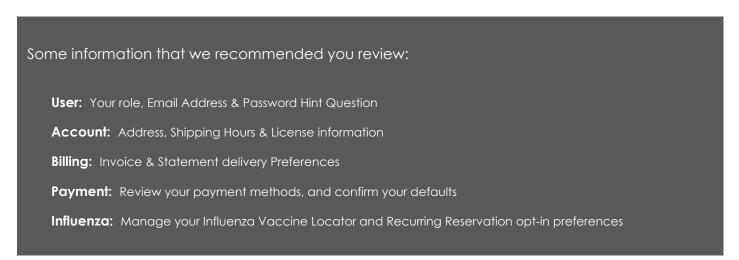
Managing Your Account

MY PROFILE & PREFERENCES

In the 'My Profile & Preferences' section of VaccineShoppe, you can make any necessary changes to the user, account data, billing, shipping and payment information.

Account overview / Preferences Preferences						O ACCOUNT	NAME (########)	
							MY ACCOUNT	
User profile	User	Account	Billing	Payment	Influenza	ACCOUNT NAME (#########)		
						Name	FirstName LastName	
						Phone	123-333-3333	
						Email	ExampleEmail@email.com	

Within this section, we recommend checking your account information to ensure all are accurate and up-to-date.





Financials

CREDITS & INVOICES

Under the "My Account" link in the upper right corner, navigate to "Make a payment". Here you will find a comprehensive dashboard to:

- 1. Review your Credits and apply them to an invoice
- 2. Make payment on an Invoice
- 3. Review your Scheduled Payments

\$1.65
\$1.03
Expiration
Expiration



CCINESHOPPE QUICK GUIDE

Ordering Products

There are multiple ways to order products on the website. We will outline the following below: Product Catalog, Quick Order, Reorder, and Saved Order.

PRODUCT CATALOG

Under the "Order Products" link in the website header, you will find a full product catalog. You can click the menu title to see all items from all categories, or click one of the individual categories to navigate deeper.

For US healthcare professional	5			w	elcome FirstName LastName	My account \checkmark	Log out
POWERED BY SA				E 24	Search by product, item #	or keyword	Q
Order products	Influenza vaccines	Tools & resources 🗸	Reports 🗸				
All products	Personal Protective Equipment	Urology					
Diagnosis Exam room	Pharmaceuticals	Vaccines & biologics Wound care					
Gloves	Sharp Containers	Wound core					
Paper products	Surgical					f	18 < >
	Syringes & needles					(/	A-Z) 🗸

Once on the **Order Products page**, you can use the Filters in the left column to refine the listings and find the specific products you are looking for.

- Browse by Category •
- Filter by Category or Manufacturer •

Once you find the items you need, simply use the Quantity box to define how many you need, add use the "Add to Cart" button.







QUICK GUIDE

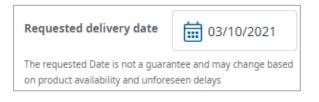
COMPLETING AN ORDER

When you are ready to purchase the items you have added, simply click on the **Cart Icon**:



On the **Cart page** you will be able to review the items you added, pricing and quantities.

Utilize the calendar module at the top of the page to select your **Requested delivery date**.



Proceed to checkout

Once satisfied, you can click the "Proceed to Checkout" button, which will begin the **Checkout** process. You will still have an opportunity to review you quantities, total cost, shipping location, payment method, and contact.

Once on the **Checkout page**, you will be able to add information or make final checks, such as:

- 1. Add a PO, Attention name, and/or Special Instructions.
- 2. Check your totals
- 3. Select your Payment Method
- 4. Edit cart This will take you back to the Cart page allowing you to adjust quantities and items.
- 5. Continue This will provide one final prompt for payment confirmation, completing the order.

Checkout 15 units		< Conti	nue shopping	🔂 Save order 📓 XLS 🖨 Prin	🔂 Save order 📓 XLS 🖨 Print		
Ø Account Name (#	#######)	Requested delivery date 03/10)/2021 _	Order total: \$6,216.12			
Ship to	PO# (Optional)	2 Location subtotal	\$6,276.27	Total savings: \$60.15			
Facility Name		VaccineShoppe savings	-\$60.15	5 Continue			
123 Main Street		Location total	\$6,216.12	<u> </u>			
Towne, PA 18370	Attention (Optional)			Edit cart			
	John Smith						
	Special Instructions (Optional)			By placing this order, you agree to the Terms & Condition	ons		
	Requires signature			Payment method			
	Special instructions will delay processing.			3 Bill me later	~		



QUICK GUIDE

Influenza Vaccine Reservations

INFLUENZA VACCINES DASHBOARD

Upon clicking the "Influenza" in the header menu, you will be taken to your Influenza Dashboard. Here you can manage your current Influenza Vaccine Reservations or create new ones.

- 1. You will see all Active formula years on the left side of the page. If there are 2 formulas available, you will see reservations under each, and/or the ability to create a new reservation under each specific year.
- 2. If you have no reservations for a specific year:
 - a. You will see the "Reserve Doses Now" link in the left column.
 - b. You will also see a Reserve Doses Now" button in the center of the Dashboard.
- 3. If you have any open reservations for a specific year (not yet fully shipped), you can add to that reservation rather than making a new one. (more on that below)

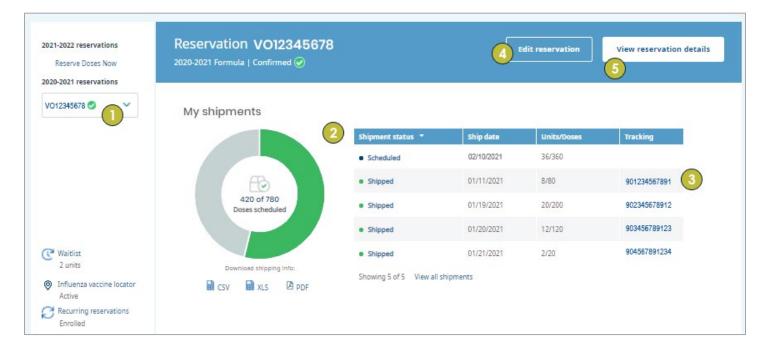
For US healthcare professionals					Welcor	ne FirstName LastName	My account \sim	Log out	
POWERED BY SANOFI PAST	PPE			Æ	Å	Search by product, item	# or keyword	Q	
Order products 🗸 Influ	enza vaccines	Tools & resources 🗸	Reports 🗸						
	cines					O ACCOUNT NAM	ME (########)		
2021-2022 reservations Reserve Doses Now 20 2020-2021 reservations	New re: 2021-2022 F	servation							
3V012345678 🖉 🗸 🗸	Reserve your 2021-2022 influenza vaccines by March 31, 2021								
	Stay in control with easy ways to adjust your reservation								
	V Better manage inventory by customizing your shipping schedule								
	✓ Get extra support from real-time shipping alerts and reimbursement guides								
Waitlist 2 units		2b Reserve Doses N	low						
Influenza vaccine locator Active									
C Recurring reservations Enrolled									

Once you select a specific reservation from the left side of the page, your center Dashboard will update with information on shipments within that specific reservation.

1. **Select Reservation:** Select a reservation in the left column by clicking on the number to open the data in the main Dashboard (you may also have a drop-down for selecting the reservation)



- 2. My Shipments Charts: The data in the middle of the page will populate with shipments specific to that reservation, including all TBD, Scheduled, and Shipped.
- 3. Tracking: Tracking information will populate as each shipment is tendered to a carrier.
- 4. Edit Reservation: If you need to make changes to your reservation (add or remove doses), click the "Edit reservation" button at the top of the Dashboard and step through the screens to submit changes.
- 5. View Details: If you simply need to view info for the existing reservation, but don't need to adjust, the "View reservation details" button will provide you will a thorough overview.



If you have questions, please reach out to VaccineShoppe Customer Service at 1-800-VACCINE (1-800-822-2463) or vaccineshoppe.svc@sanofi.com